

22-23 Climate Survey for Campus-based Staff

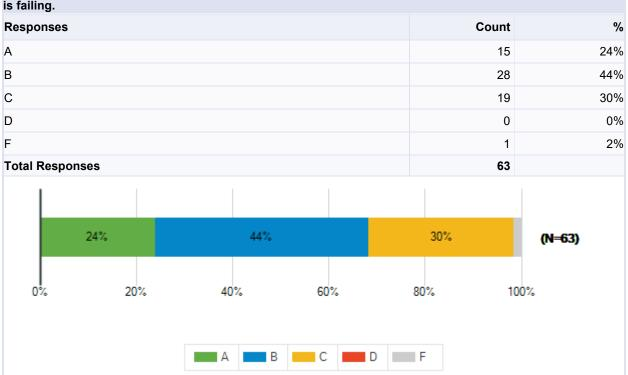
Survey Results

Wright Junior High

Lamar Consolidated ISD February 1 - 22, 2023



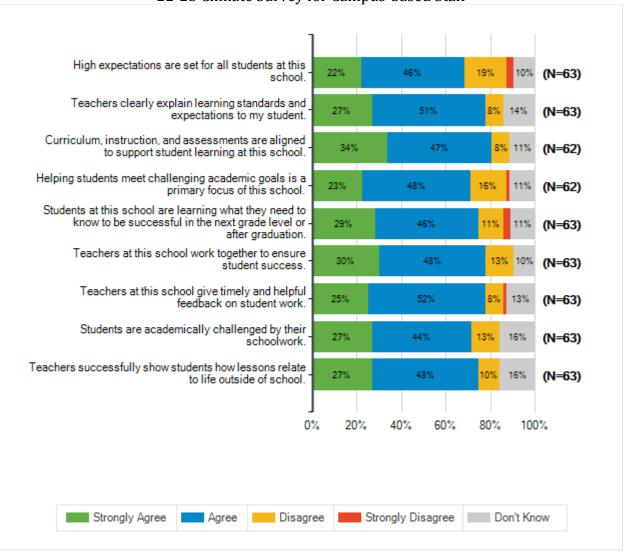
Students receive grades of A, B, C, D or F to report the quality of their work. What grade would you give the overall quality of the education at your school? On this scale, A represents outstanding, C is average and F is failing.



How strongly do you agree or disagree with each of the following statements?

Below are statements about the quality of education your students receive at this school. As you respond, please think about your experiences this school year.

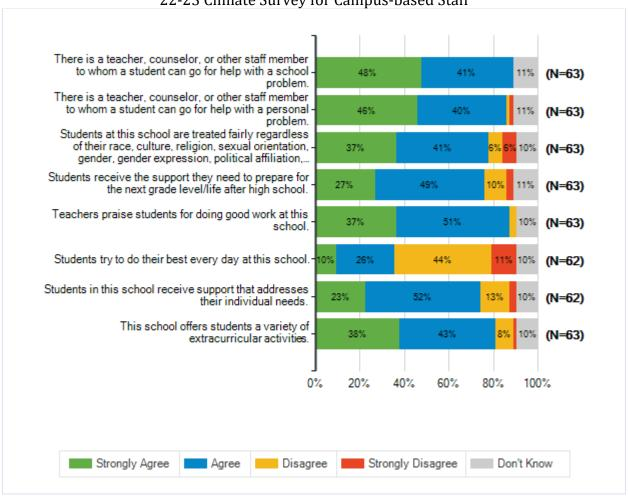
| | | Strongly Agree | Agree | Disagree | Strongly Disagree | Don't Know | Total Responses |
|-----|---|-------------------|-------|----------|-------------------|------------|--------------------|
| | High expectations are set for | 14 | 29 | 12 | 2 | 6 | |
| (a) | High expectations are set for all students at this school. | 22% | 46% | 19% | 3% | 10% | 63 |
| | Teachers clearly explain | 17 | 32 | 5 | 0 | 9 | |
| (b) | learning standards and expectations to my student. | 27% | 51% | 8% | 0% | 14% | 63 |
| | Curriculum, instruction, and | 21 | 29 | 5 | 0 | 7 | |
| (c) | assessments are aligned to support student learning at this school. | 34% | 47% | 8% | 0% | 11% | 62 |
| | Helping students meet | 14 | 30 | 10 | 1 | 7 | |
| (d) | challenging academic goals is a primary focus of this school. | 23% | 48% | 16% | 2% | 11% | 62 |
| | Students at this school are learning what they need to | 18 | 29 | 7 | 2 | 7 | |
| (e) | know to be successful in the next grade level or after graduation. | 29% | 46% | 11% | 3% | 11% | 63 |
| | Teachers at this school work | 19 | 30 | 8 | 0 | 6 | |
| (f) | together to ensure student success. | 30% | 48% | 13% | 0% | 10% | 63 |
| | Teachers at this school give | 16 | 33 | 5 | 1 | 8 | |
| (g) | timely and helpful feedback on student work. | 25% | 52% | 8% | 2% | 13% | 63 |
| | Students are academically | 17 | 28 | 8 | 0 | 10 | |
| (h) | challenged by their schoolwork. | 27% | 44% | 13% | 0% | 16% | 63 |
| | Teachers successfully show | 17 | 30 | 6 | 0 | 10 | |
| (i) | | 27% | 48% | 10% | 0% | 16% | 63 |



How strongly do you agree or disagree with each of the following statements?

Below are statements about the support students receive at school. As you respond, please think about your experiences this school year.

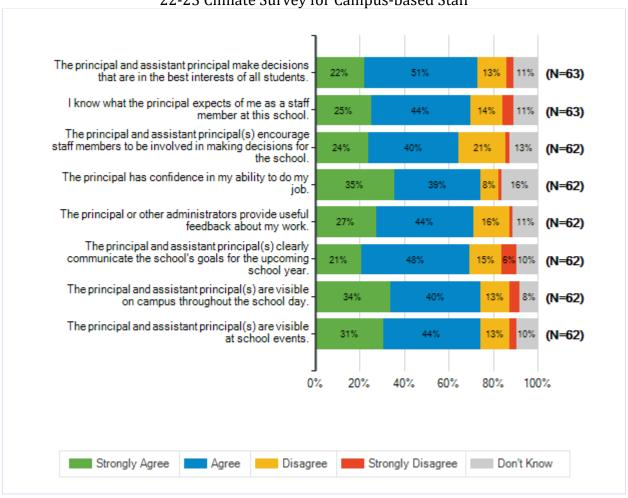
| | | Strongly Agree | Agree | Disagree | Strongly Disagree | Don't Know | Total Responses |
|-----|--|-------------------|-------|----------|----------------------|------------|--------------------|
| | There is a teacher, counselor, or other staff member to | 30 | 26 | 0 | 0 | 7 | |
| (a) | whom a student can go for help with a school problem. | 48% | 41% | 0% | 0% | 11% | 63 |
| | There is a teacher, counselor, or other staff member to | 29 | 25 | 1 | 1 | 7 | |
| (b) | | 46% | 40% | 2% | 2% | 11% | 63 |
| | Students at this school are treated fairly regardless of their race, culture, religion, | 23 | 26 | 4 | 4 | 6 | |
| (c) | sexual orientation, gender, gender expression, political affiliation, physical appearance or ability. | 37% | 41% | 6% | 6% | 10% | 63 |
| | Students receive the support | 17 | 31 | 6 | 2 | 7 | |
| (d) | they need to prepare for the next grade level/life after high school. | 27% | 49% | 10% | 3% | 11% | 63 |
| | Teachers praise students for | 23 | 32 | 2 | 0 | 6 | |
| (e) | doing good work at this school. | 37% | 51% | 3% | 0% | 10% | 63 |
| | Students that do their heat | 6 | 16 | 27 | 7 | 6 | |
| (f) | Students try to do their best every day at this school. | 10% | 26% | 44% | 11% | 10% | 62 |
| | Students in this school | 14 | 32 | 8 | 2 | 6 | |
| (g) | receive support that addresses their individual needs. | 23% | 52% | 13% | 3% | 10% | 62 |
| | This school offers students a | 24 | 27 | 5 | 1 | 6 | |
| (h) | variety of extracurricular activities. | 38% | 43% | 8% | 2% | 10% | 63 |

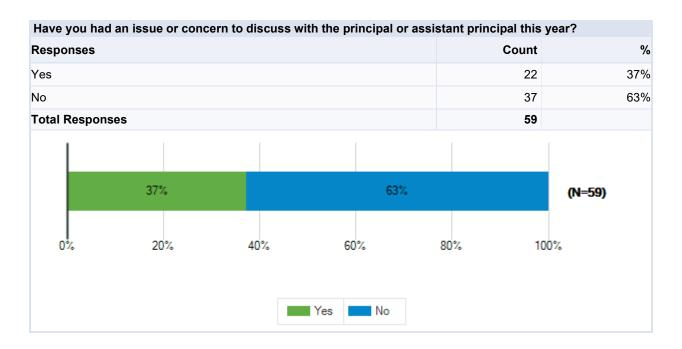


How strongly do you agree or disagree with each of the following statements?

Below are statements related to your school's leadership. As you respond, please think about your experiences this school year.

| | | Strongly Agree | Agree | Disagree | Strongly Disagree | Don't Know | Total Responses |
|-----|---|-------------------|-------|----------|-------------------|------------|--------------------|
| | The principal and assistant principal make decisions that | 14 | 32 | 8 | 2 | 7 | |
| (a) | are in the best interests of all students. | 22% | 51% | 13% | 3% | 11% | 63 |
| | I know what the principal | 16 | 28 | 9 | 3 | 7 | |
| (b) | expects of me as a staff member at this school. | 25% | 44% | 14% | 5% | 11% | 63 |
| | The principal and assistant principal(s) encourage staff | 15 | 25 | 13 | 1 | 8 | |
| (c) | members to be involved in making decisions for the school. | 24% | 40% | 21% | 2% | 13% | 62 |
| | The principal has confidence | 22 | 24 | 5 | 1 | 10 | |
| (d) | in my ability to do my job. | 35% | 39% | 8% | 2% | 16% | 62 |
| | The principal or other | 17 | 27 | 10 | 1 | 7 | |
| (e) | administrators provide useful feedback about my work. | 27% | 44% | 16% | 2% | 11% | 62 |
| | The principal and assistant principal(s) clearly | 13 | 30 | 9 | 4 | 6 | |
| (f) | communicate the school's goals for the upcoming school year. | 21% | 48% | 15% | 6% | 10% | 62 |
| | The principal and assistant | 21 | 25 | 8 | 3 | 5 | |
| (g) | principal(s) are visible on campus throughout the school day. | 34% | 40% | 13% | 5% | 8% | 62 |
| | The principal and assistant | 19 | 27 | 8 | 2 | 6 | |
| (h) | principal(s) are visible at school events. | 31% | 44% | 13% | 3% | 10% | 62 |

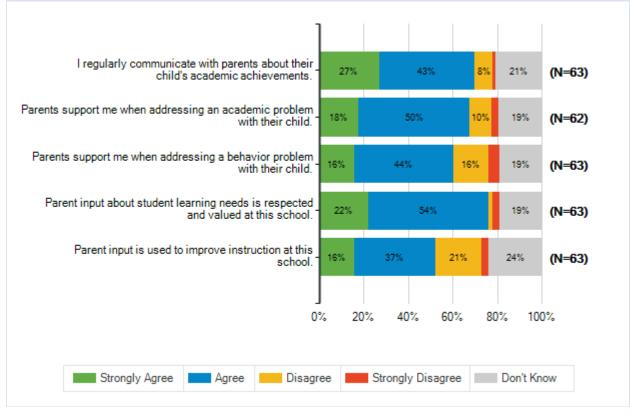




| en you have had an issue o | " to | | | | | |
|--|---|--|---|-------------------|---|--------------------|
| | r concern to | discuss wit | h a school ad | ministrator | | |
| | Strongly Agree | Agree | Disagree | Strongly Disagree | Don't Know | Total Responses |
| ha ar aha waa ayailahla ta | 9 | 11 | 1 | 1 | 0 | |
| talk to you. | 41% | 50% | 5% | 5% | 0% | 22 |
| he or she was courteous | 11 | 9 | 1 | 1 | 0 | |
| and listened to your concerns. | 50% | 41% | 5% | 5% | 0% | 22 |
| he or she responded to | 10 | 6 | 5 | 1 | 0 | |
| your concerns in a professional manner. | 45% | 27% | 23% | 5% | 0% | 22 |
| he or she resolved your | 7 | 6 | 5 | 3 | 1 | |
| ne or sne resolved your concerns. | 32% | 27% | 23% | 14% | 5% | 22 |
| he or she wa | as available to | o taik to you | 41% | 50% | (| N=22) |
| he or she wa | as available to | o talk to you | 41% | 50% | | N=22) |
| he or she was court | teous and liste | ened to your concerns. | 50% | 41 | % (| N=22) |
| | | | | | | |
| he or she respon | ded to your co professio | oncerns in a onal manner. | 45% | 27% | 23% | N=22) |
| he or sho | e resolved yo | ur concerns | 32% | 27% 23 | % 14% (| N=22) |
| | | | | | _ | |
| | | J | | | | |
| | | 0% | 20% | 10% 60% | 80% 100% | |
| Stronaly Agree | Agree | Disagre | e Strong | alv Disagree | Don't Know | V |
| | he or she was courteous and listened to your concerns. he or she responded to your concerns in a professional manner. he or she resolved your concerns. he or she was court he or she was court he or she respon | he or she was available to talk to you. he or she was courteous and listened to your concerns. he or she responded to your concerns in a professional manner. he or she resolved your concerns. he or she resolved your concerns. he or she resolved your concerns. he or she was available to he or she was available to he or she responded to your concerns. he or she responded to your concerns. he or she responded to your concerns. he or she responded to your concerns. | he or she was available to talk to you. he or she was courteous and listened to your concerns. he or she responded to your concerns in a professional manner. he or she resolved your concerns. 7 6 32% 27% he or she resolved your concerns. he or she was available to talk to you. he or she was courteous and listened to your concerns. he or she responded to your concerns in a professional manner. he or she resolved your concerns in a professional manner. | 11 | he or she was available to talk to you. he or she was courteous and listened to your concerns. he or she responded to your concerns in a professional manner. he or she resolved your concerns. he or she was available to talk to you. he or she was courteous and listened to your concerns. he or she responded to your concerns. | 11 |

How strongly do you agree or disagree with each of the following statements? Below are statements related to family engagement. As you respond, please think about your experiences this school year.

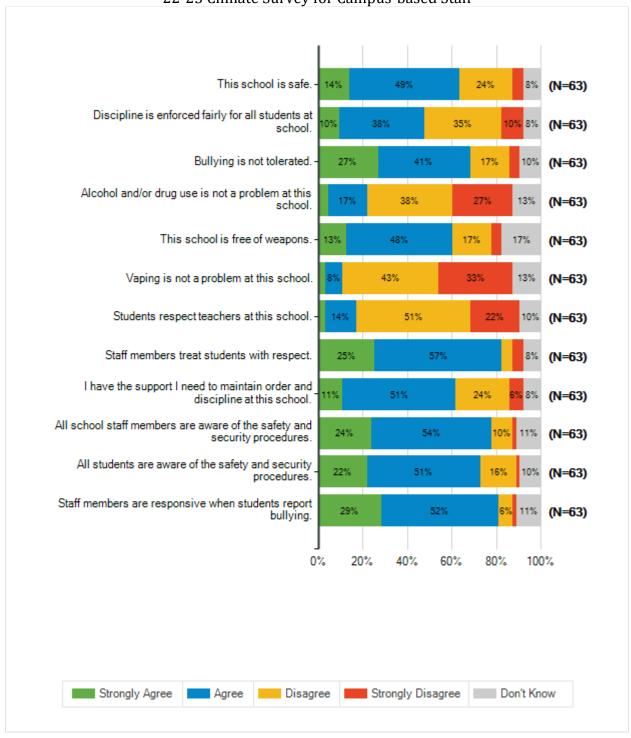
| | | Strongly Agree | Agree | Disagree | Strongly Disagree | Don't Know | Total Responses |
|-----|--|-------------------|-------|----------|-------------------|------------|--------------------|
| | I regularly communicate with | 17 | 27 | 5 | 1 | 13 | |
| (a) | parents about their child's academic achievements. | 27% | 43% | 8% | 2% | 21% | 63 |
| | Parents support me when addressing an academic problem with their child. | 11 | 31 | 6 | 2 | 12 | |
| (b) | | 18% | 50% | 10% | 3% | 19% | 62 |
| | Parents support me when | 10 | 28 | 10 | 3 | 12 | |
| (c) | addressing a behavior problem with their child. | 16% | 44% | 16% | 5% | 19% | 63 |
| | Parent input about student | 14 | 34 | 1 | 2 | 12 | |
| (d) | learning needs is respected and valued at this school. | 22% | 54% | 2% | 3% | 19% | 63 |
| | Parent input is used to | 10 | 23 | 13 | 2 | 15 | |
| (e) | improve instruction at this school. | 16% | 37% | 21% | 3% | 24% | 63 |



How strongly do you agree or disagree with each of the following statements?

Below are statements related to safety and behavior. As you respond, please think about your experiences this school year.

| this | s school year. | | | • | • | • | • |
|------|--|-------------------|-------|----------|-------------------|------------|--------------------|
| | | Strongly Agree | Agree | Disagree | Strongly Disagree | Don't Know | Total Responses |
| | | 9 | 31 | 15 | 3 | 5 | |
| (a) | This school is safe. | 14% | 49% | 24% | 5% | 8% | 63 |
| | Discipline is enforced fairly for | 6 | 24 | 22 | 6 | 5 | |
| (b) | all students at school. | 10% | 38% | 35% | 10% | 8% | 63 |
| | | 17 | 26 | 11 | 3 | 6 | |
| (c) | Bullying is not tolerated. | 27% | 41% | 17% | 5% | 10% | 63 |
| | Alcohol and/or drug use is not | 3 | 11 | 24 | 17 | 8 | |
| (d) | Alcohol and/or drug use is not a problem at this school. | 5% | 17% | 38% | 27% | 13% | 63 |
| | This school is free of | 8 | 30 | 11 | 3 | 11 | |
| (e) | weapons. | 13% | 48% | 17% | 5% | 17% | 63 |
| | Vaping is not a problem at this school. | 2 | 5 | 27 | 21 | 8 | |
| (f) | | 3% | 8% | 43% | 33% | 13% | 63 |
| | Students respect teachers at | 2 | 9 | 32 | 14 | 6 | |
| (g) | this school. | 3% | 14% | 51% | 22% | 10% | 63 |
| | Staff members treat students | 16 | 36 | 3 | 3 | 5 | |
| (h) | with respect. | 25% | 57% | 5% | 5% | 8% | 63 |
| | I have the support I need to | 7 | 32 | 15 | 4 | 5 | |
| (i) | maintain order and discipline at this school. | 11% | 51% | 24% | 6% | 8% | 63 |
| | All school staff members are | 15 | 34 | 6 | 1 | 7 | |
| (j) | aware of the safety and security procedures. | 24% | 54% | 10% | 2% | 11% | 63 |
| | All students are aware of the | 14 | 32 | 10 | 1 | 6 | |
| (k) | safety and security procedures. | 22% | 51% | 16% | 2% | 10% | 63 |
| | Staff members are | 18 | 33 | 4 | 1 | 7 | |
| (I) | responsive when students report bullying. | 29% | 52% | 6% | 2% | 11% | 63 |

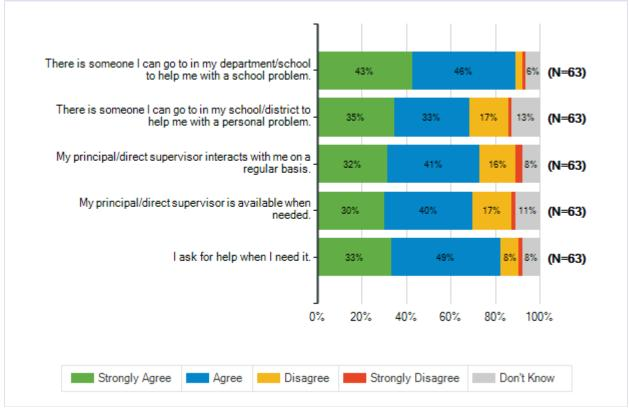


How strongly do you agree or disagree with each of the following statements? Below are statements about how your school operates. As you respond, please think about your experiences this school year. **Strongly** Strongly Total Agree Disagree **Don't Know** Disagree **Agree** Responses 16 32 4 2 9 (a) My instructional materials are in good condition. 63 25% 51% 6% 3% 14% 9 I have the materials I need — 10 29 11 4 (b) such as textbooks, computers 63 16% 17% 6% 14% and visual aids — to 46% effectively teach my classes. 12 29 11 6 5 (c) My school is kept clean. 63 19% 17% 10% 46% 8% This school is well-5 19 38 0 maintained, with working air (d) conditioning and heat, 63 2% 0% 8% 30% 60% adequate lighting, and wellkept grounds. My instructional materials are in good condition. -25% 51% 14% (N=63)I have the materials I need - such as textbooks. computers and visual aids - to effectively teach my 46% 14% (N=63)My school is kept clean. -46% 8% (N=63)This school is well-maintained, with working air conditioning and heat, adequate lighting, and-30% (N=63)well-kept grounds. 0% 20% 40% 60% 80% 100% Agree Strongly Agree Disagree Strongly Disagree Don't Know

How strongly do you agree or disagree with each of the following statements? Below are statements related to faculty relations and support. As you respond, please think about your experiences this school year. **Strongly** Strongly Total Agree Disagree **Don't Know** Disagree **Agree** Responses 24 28 4 6 1 Collaboration is encouraged (a) among teachers and staff at 63 38% 44% 6% 2% 10% this school. I feel respected and 19 29 1 5 (b) supported by the principal 63 and other administrators at 30% 14% 2% 8% 46% this school. 20 33 4 0 6 I feel respected and (c) supported by other teachers 63 32% 10% 52% 6% 0% at this school. 14 32 11 1 5 (d) I enjoy working at this school. 63 51% 17% 2% 8% Collaboration is encouraged among teachers and staff 38% 10% (N=63)at this school. I feel respected and supported by the principal and 30% 46% (N=63)other administrators at this school. I feel respected and supported by other teachers at 32% (N=63)this school. I enjoy working at this school. 22% 51% (N=63)0% 20% 40% 60% 80% 100% Strongly Agree Disagree Strongly Disagree Don't Know Agree

How strongly do you agree or disagree with each of the following statements? Below are additional statements about staff support. As you respond, please think about your experiences this school year.

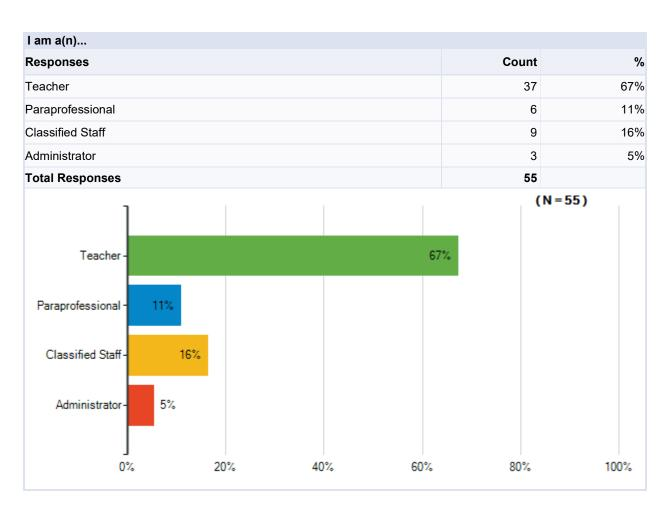
| | | Strongly Agree | Agree | Disagree | Strongly Disagree | Don't Know | Total Responses |
|-----|--|-------------------|-------|----------|----------------------|------------|--------------------|
| | There is someone I can go to in my department/school to | 27 | 29 | 2 | 1 | 4 | |
| (a) | help me with a school problem. | 43% | 46% | 3% | 2% | 6% | 63 |
| | There is someone I can go to) in my school/district to help me with a personal problem. | 22 | 21 | 11 | 1 | 8 | |
| (b) | | 35% | 33% | 17% | 2% | 13% | 63 |
| | My principal/direct supervisor | 20 | 26 | 10 | 2 | 5 | |
| (c) | interacts with me on a regular basis. | 32% | 41% | 16% | 3% | 8% | 63 |
| | My principal/direct supervisor | 19 | 25 | 11 | 1 | 7 | |
| (d) | My principal/direct supervisor is available when needed. | 30% | 40% | 17% | 2% | 11% | 63 |
| | | 21 | 31 | 5 | 1 | 5 | |
| (e) | I ask for help when I need it. | 33% | 49% | 8% | 2% | 8% | 63 |



How strongly do you agree or disagree with each of the following statements? Below are additional statements about the professional development you have received throughout your time with Lamar CISD. **Strongly** Strongly Total **Agree** Disagree **Don't Know** Disagree **Agree** Responses 16 28 6 13 0 LCISD offers quality (a) professional development 63 25% 44% 21% 0% 10% opportunities. I have been provided with professional development 17 30 10 0 6 (b) opportunities and/or training to meet the current 63 10% 27% 48% 16% 0% requirements and expectations of my job. 18 30 6 1 8 I feel prepared to meet the 63 needs of my students. 10% 29% 48% 2% 13% 2 14 33 7 I am provided resources to (d) meet the needs of my 63 22% 52% 3% 11% 11% students. LCISD offers quality professional development 25% 44% 10% (N=63)opportunities. I have been provided with professional development opportunities and/or training to meet the current -27% 48% 10% (N=63)requirements and expectations of my job. I feel prepared to meet the needs of my students. -29% 48% 13% (N=63)I am provided resources to meet the needs of my 22% 52% (N=63)students. 0% 20% 40% 60% 80% 100% Strongly Agree Disagree Strongly Disagree Don't Know Agree

Overall Perceptions of Equity Thinking about Lamar CISD, how strongly do you agree or disagree with each of the following statements? Strongly Strongly **Total** Agree Disagree **Don't Know** Agree Disagree Responses 7 2 17 29 8 All students have equitable (a) access and opportunity to 63 27% 46% 11% 3% 13% succeed. 7 14 19 13 10 The district distributes (b) resources equitably to all 63 22% 30% 21% 11% 16% schools in the district. The district equitably 14 33 3 9 represents students and (c) families of diverse 63 22% 52% 6% 5% 14% backgrounds. 14 28 10 3 8 (d) The district treats students equitably. 63 22% 44% 16% 5% 13% 12 27 10 1 12 Curriculum materials are 62 culturally diverse. 19% 44% 16% 2% 19% All students have equitable access and opportunity to 27% 46% 13% (N=63)succeed. The district distributes resources equitably to all 22% 21% 16% (N=63)schools in the district. The district equitably represents students and 22% 52% 14% (N=63)families of diverse backgrounds. The district treats students equitably. -22% 44% 16% 13% (N=63)Curriculum materials are culturally diverse. -19% 16% 44% 19% (N=62)0% 20% 40% 60% 80% 100% Strongly Agree Agree Disagree Strongly Disagree Don't Know

Culture and Climate Thinking about your school, how strongly do you agree or disagree with each of the following statements? Strongly Strongly Total Agree Disagree **Don't Know** Agree Disagree Responses School leaders and staff at 21 33 0 8 1 my student's school are 63 welcoming to families of all 52% 33% 0% 2% 13% cultures. 7 School leaders and staff at 22 33 0 1 my student's school are 63 welcoming to families of all 35% 52% 0% 2% 11% economic backgrounds. School leaders and staff at 22 32 0 1 8 my student's school are welcoming to families of all 63 35% 51% 0% 2% 13% races/ethnicities. School leaders and staff at 22 33 0 7 1 my student's school are 63 welcoming to families of all 35% 52% 0% 2% 11% religions. School leaders and staff at 22 32 0 1 8 my student's school are (e) welcoming to families who 63 35% 51% 0% 2% 13% speak languages other than English. School leaders and staff at my student's school are 33% 52% 13% (N=63)welcoming to families of all cultures. School leaders and staff at my student's school are 35% 52% (N=63)welcoming to families of all economic backgrounds. School leaders and staff at my student's school are 35% 51% 13% (N=63)welcoming to families of all races/ethnicities. School leaders and staff at my student's school are 35% 52% (N=63)welcoming to families of all religions. School leaders and staff at my student's school are welcoming to families who speak languages other than -35% 51% (N=63)English. 0% 20% 40% 60% 80% 100% Strongly Agree Agree Disagree Strongly Disagree Don't Know

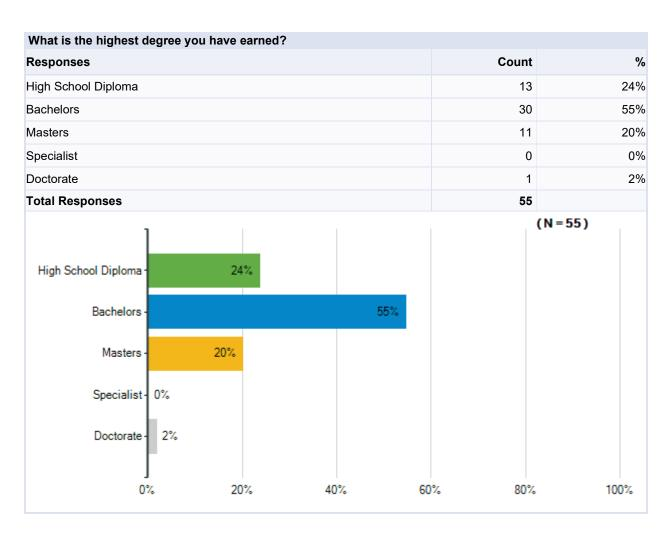


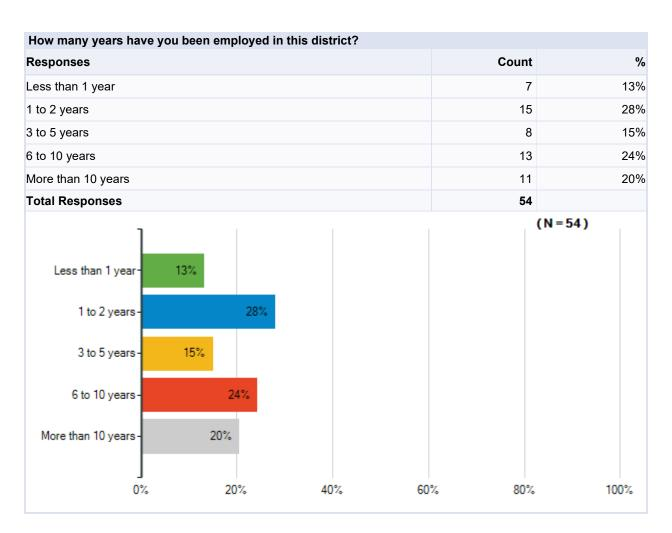
| Responses | | | | Count | % |
|---|-----|------------------|-----------|-------|-------|
| Pre-Kindergarten | | | | 0 | 0% |
| Kindergarten | | | | 0 | 0% |
| Grade 1 | | | | 0 | 0% |
| Grade 2 | | | | 0 | 0% |
| Grade 3 | | | | 0 | 0% |
| | | | | | |
| Grade 4 | | | | 0 | 0% |
| Grade 5 | | | | 0 | 0% |
| Grade 6 | | | | 17 | 50% |
| Grade 7 | | | | 16 | 47% |
| Grade 8 | | | | 19 | 56% |
| Grade 9 | | | | 1 | 3% |
| Grade 10 | | | | 1 | 3% |
| Grade 11 | | | | 1 | 3% |
| Grade 12 | | | | 1 | 3% |
| Total Unique Responses | | | | 34 | |
| Total Responses | | | | 56 | |
| Pre-Kindergarten - 0% Kindergarten - 0% Grade 1 - 0% Grade 2 - 0% Grade 3 - 0% Grade 4 - 0% Grade 5 - 0% Grade 6 - Grade 7 - Grade 8 - Grade 9 - 3% Grade 10 - 3% Grade 11 - 3% | | 50% 47% 56 | 7. | (N: | = 34) |
| Grade 12- 3% 0% | 20% | 40% | 60% | 80% | 100% |

Note: Multiple answers per participant possible. Percentages added may exceed 100 since a participant may select more than one answer for this question.

| Responses | | | | Count | % |
|---|-----|-----|-----|-------|------|
| Language Arts | | | | 8 | 26% |
| Mathematics | | | | 10 | 32% |
| Science | | | | 2 | 6% |
| Social Studies | | | | 2 | 6% |
| Foreign Languages | | | | 0 | 0% |
| Art, Music, Other Performing Arts | | | | 1 | 3% |
| Special Education | | | | 6 | 19% |
| English Language Learners | | | | 2 | 6% |
| Physical Education | | | | 0 | 0% |
| Career/Vocational | | | | 2 | 6% |
| Not Applicable | | | | 2 | 6% |
| Other (Please specify) | | | | 3 | 10% |
| Total Unique Responses | | | | 31 | |
| Total Responses | | | | 38 | |
| Language Arts - Mathematics - Science - 6% Social Studies - 6% Foreign Languages - 0% Art, Music, Other Performing Arts - 3% Special Education - 6% Physical Education - 0% Career/Vocational - 6% Not Applicable - 6% Other (Please specify) - 10% | 19% | | | (N=31 | |
| 0% | 20% | 40% | 60% | 80% | 100% |

Note: Multiple answers per participant possible. Percentages added may exceed 100 since a participant may select more than one answer for this question.





| Responses | | | Count | % |
|---|----|--|-------|-----|
| Asian | | | 3 | 6% |
| Native Hawaiian or Pacific Islander | | | 0 | 0% |
| Black or African American | | | 11 | 22% |
| Multi-Racial | | | 2 | 4% |
| Hispanic or Latino | | | 11 | 22% |
| Vhite | | | 23 | 46% |
| American Indian and Alaska Native | | | 0 | 0% |
| Total Responses | | | 50 | |
| Asian Native Hawaiian or Pacific Islander Black or African American Multi-Racial Hispanic or Latino | 4% | | | |